

Back School Program,
Posture Correction Program

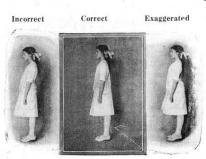
Petra Mayer Physiotherapist PTE ÁOK Sport Medicine Center



What is a Back School?

In the 1900s in America – Physical education programs

POSTURE WALL CHARTS



Copyrighted


ILLUSTRATION FROM WALL CHART No. I.

Copies of the boy and girl charts are furnished free to all paid-up members of the American Posture League.

PRICES OF SCHOOL WALL CHARTS


To meet a demand for wholesale quantities, arrangements have been made with the Posture Standards Company, Inc., 1 Madison Avenue, New York, for the publication and distribution of these charts at the following rates:

	chart			charts						. \$	3.00
2	charts	.75	25	44							5.00
3		1.00	50	66		٠					7.50
6		1.75	75	44							10.00
9	"	2.25	100	66							12.00
	Orders for 200 or	more.	special	nercentag	•		11	9	co	un	t.



Miniature of Wall Chart No. II.

Size of original 271/4 by 19 inches.



Copyrighted

ILLUSTRATION FROM ADULT'S WALL CHART STANDING POSTURES

A series of three charts, showing standing and sitting postures for men, has been issued to meet INDUSTRIAL, OFFICE and GENERAL CONDITIONS.

PRICES OF ADULT'S WALL CHARTS

Single copies			 \$. 60
Set of three	char	ts	 	1.50
12 copies			 	4.75
25 copies			 	7.50
50 copies			 	13.50
75 copies			 	20.00
100 copies			 	25.00

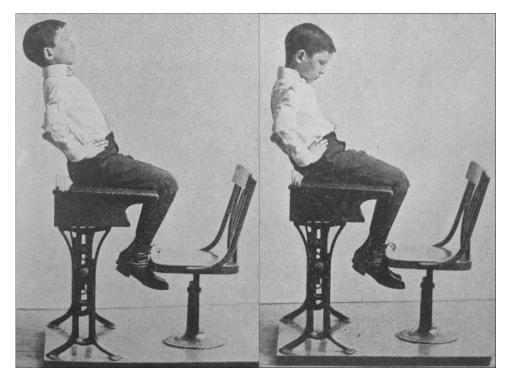
SIZE OF ORIGINAL CHARTS 22 BY 28 INCHES



What is a Back School?







What is a Back School?



- A skill-building and skill-acquiring student/patient education and gymnastics program designed to impart disease-specific knowledge to students/patients.
- Programs include anatomical, biomechanical, ergonomic education and exercise.

How does it work? How does it help?

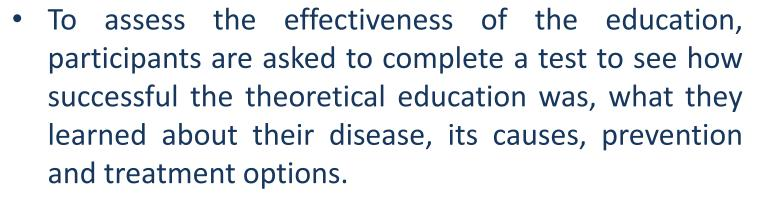


- Knowledge of disease
- Knowledge of anatomy, biomechanics, ergonomics
- Knowledge of own body
- Biomechanically correct posture
- Muscle imbalance correction
- Developing and practising a spine-friendly lifestyle (home, school/work environment)

Theoretical and practical education

- Theoretical: the causes of the disease, pathomechanisms and prevention options are presented to the participants.
- Practical lessons: the correct posture and the muscles responsible for its development (strengthening, stretching) are discussed.
- In addition, instruction will cover spine-friendly recreational activities, load-bearing and working techniques, resting postures, relaxation exercises.
- Participants will be provided with written and recorded (audio, video) materials to expand and practice theoretical and practical knowledge.

Feedback on what you have learned:

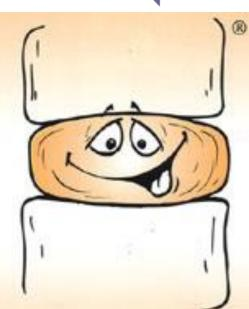




- The method has been reported in several scientific publications
- The authors of the programme are Viktória Tóthné
 Steinhausz and Klára Tóth
- The English version of the programme was represented by the Hungarian Society of Physiotherapists at the World Congress of the World Federation of Physiotherapists in Osaka in 1999.

- Target group: young schoolchildren
 - Sedentary lifestyle
 - School furniture size
 - Small living space
 - School stress (mental posture disorder)
 - One-sided activity





• In Zalaegerszeg, the Matthias test was carried out on 249 young schoolchildren: 70% of them were found to have behavioural weaknesses

Everyday movements become automatic in the second

grade.

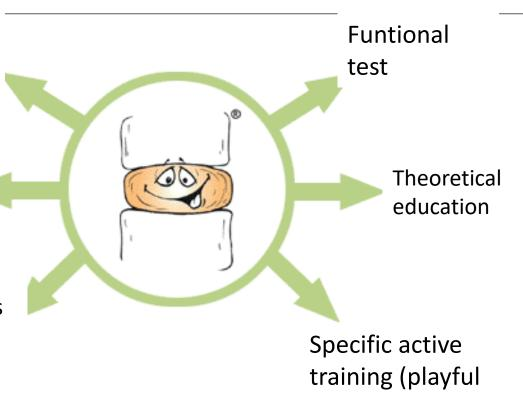


Thematics of the "Porci Berci" programme

Spine trainig, playfull form in groups


Fantasy and role-playing games

Learning of Spine frendly movements (posture, walking, standing, carrying, lifting)



form)

Ŀ	Porci Berci barátja vagyok?- kérdőív
Isk	ved: colád: ztályod: 2
1.	Ki hallja a Porcik hangját?
2.	Íráskor a hátam a pad/ szék támlájához támaszkodik: Igen Nem
3.	Mi segít Pinokkiónak a törzse megtartásában, amikor a madzagra már nincs szüksége? A csontok Az izmok A Porcik
4.	Szívesen vettél-e részt a Porci Berci programon? Nagyon szívesen Minden órára el kell járni Nem szívesen jártam







Parents also fill out a questionnaire:

What did they think?
Have they read about the programme?
Have they changed the child's equipment, home furniture?
Has your child used it?

Posture Correction Programme

- The aim of the programme: correct use of the spine in school physical education
- Harmful effects of a sedentary lifestyle
- All students should participate in health-enhancing physical activity

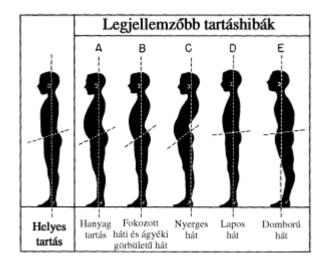
Posture Correction Programme

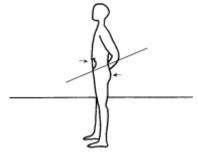
Theoretical and biomechanical background:

- Muscles prone to overstretching and shortening
- Physiological curvatures
- Correct posture, standing, sitting



Back School- Posture Correction











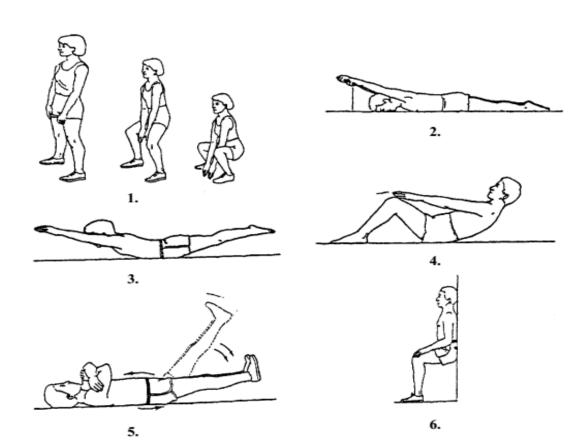
Thematics:

- 45-minute physical education lesson, 2-3 minutes warm-up, followed by 10 minutes of special
- Biomechanically correct posture
- Sequence of exercise units defined



- The Posture Correnction programme includes a control test.
- 12 exercises
 - Correct if you can do all the tasks
 - Reinforce if you cannot do any of the tasks

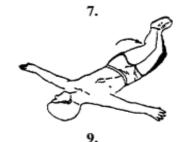


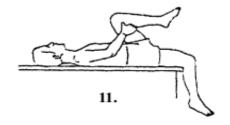





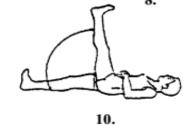


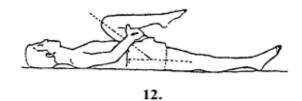
















- No financial issues
- Learning materials is normal
 - Students
 - Teachers
 - Parents / home





Thank you for your attention!

